

BUSINESS, CONSUMER SERVICES AND HOUSING AGENCYGAVIN NEWSOM, GOVERNORDEPARTMENT OF CONSUMER AFFAIRSPROFESSIONAL FIDUCIARIES BUREAU1625 North Market Blvd., Suite S-209, Sacramento, CA 95834P (916) 574-7340F (916) 574-8645www.fiduciary.ca.gov



Professional Fiduciaries Bureau Advisory Committee Meeting

Meeting Date and Time Wednesday, March 15, 2023, at 10 a.m.

Meeting Location: NOTICE OF TELECONFERENCE MEETING

NOTE: Pursuant to Government Code section 11133, this meeting will be held by teleconference with no physical public locations.

Important Notice to the Public: The Professional Fiduciaries Bureau (Bureau) will hold a public meeting via Webex Events.

To access the Webex event, attendees will need to click the following link and enter their first name, last name, email, and the event password listed below:

https://dca-meetings.webex.com/dcameetings/j.php?MTID=mfd3ed9fb9636e3314c4880ab21891a8f

<u>If joining using the link above</u> Webinar number: 2487 217 9624 Webinar password: PFB03152023

<u>If joining by phone</u> +1-415-655-0001 US Toll Access code: 248 721 79624 Passcode: 73203152

Instructions to connect to the meeting can be found at the end of this agenda. Due to potential technical difficulties, please consider submitting written comments by December 5, 2022, to <u>fiduciary@dca.ca.gov</u>.

AGENDA

Action may be taken on any item on the agenda

- 1) Call to Order Bertha Sanchez Hayden, Chair
- 2) Roll Call and Establishment of Quorum Angela Cuadra, Program Analyst
- 3) Advisory Committee Members, Bureau Chief, Staff and Legal Counsel Introductions
- 4) Public Comment on Items Not on the Agenda (See "Note" below)
- 5) Reading of the Professional Fiduciaries Bureau Mission Statement Rebecca May, Bureau Chief
- 6) Discussion and Approval of the Amended Advisory Committee Meeting Minutes from September 14, 2022 Angela Cuadra, Program Analyst
- 7) Discussion and Approval of the Advisory Committee Meeting Minutes from December 7, 2022 Bertha Sanchez Hayden, Chair
- 8) Update from the Director's Office DCA Executive Staff
- 9) Budget Report DCA Budget Analyst
 - Budget Overview and Update
- 10) Legislative Update and Discussion DCA Legislative Analyst
 - AB 1262 (Committee on Business and Professions) Professional Fiduciaries.
 - SB 232 (Niello) Mental health services: gravely disabled.
 - SB 280 (Laird) Review of conservatorships: care plans.
- 11) Bureau Updates Rebecca May, Bureau Chief
 - Application, Licensing and Enforcement Statistics
 - Outreach Events
 - E-Newsletter
 - Strategic Plan
 - Sunset Review
 - Website Updates
 - Bill Implementation AB 465 and AB 1194
- 12) Approved Rulemaking Update Rebecca May, Bureau Chief
 - Cultural Competency Regulation Amending Sections 4440, 4442, and 4444 of Division 41, Article 3 to Title 16 of the California Code of Regulations

- 13) Presentation on Bagley-Keene Open Meeting Act Helen Geoffrey, DCA Legal
- 14) Future Agenda Items
- 15) Future Meeting Dates
 - Wednesday, June 21, 2023
 - Wednesday, September 20, 2023
 - Wednesday, December 13, 2023
- 16) Adjournment

This agenda can be found on the Professional Fiduciaries Bureau's website at <u>www.fiduciary.ca.gov</u>. Action may be taken on any item on the agenda. The time and order of agenda items are subject to change at the discretion of the Bureau and may be taken out of order. In accordance with the Bagley-Keene Open Meeting Act, all meetings of the Bureau are open to the public.

Government Code section 11125.7 provides the opportunity for the public to address each agenda item during discussion or consideration by the Committee prior to the Committee taking any action on said item. Members of the public will be provided appropriate opportunities to comment on any issue before the Committee, but the Committee Chair may at his or her discretion, apportion two minutes apiece those who wish to speak. Individuals may appear before the Committee to discuss items not on the agenda; however, the Committee can neither discuss nor take official action on these items at the time of the same meeting (Government Code sections 11125, 11125.7(a)).

This meeting is being held via WebEx events. The meeting is accessible to the physically disabled. A person who needs disability-related accommodations or modifications to participate in the meeting may make a request by contacting the Bureau at (916) 574-7498, email: fiduciary@dca.ca.gov, or send a written request to the Professional Fiduciaries Bureau, 1625 N. Market St., Suite S-209, Sacramento, CA 95834. Providing your request at least five (5) business days prior to the meeting will help ensure availability of the requested accommodations. TDD Line: (916) 326-2297.

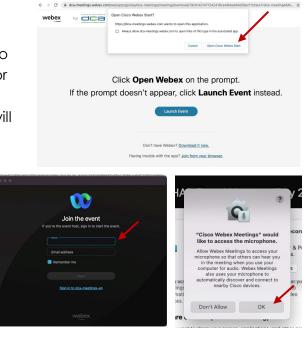
*The Bureau plans to webcast this meeting on its website at <u>www.fiduciary.ca.gov</u>. Webcast availability cannot, however, be guaranteed due to limitations on resources or technical considerations. If you wish to participate or to have a guaranteed opportunity to follow the meeting, you may do so by following the instruction listed above.

If joining using the meeting link

Click on the meeting link. This can be found in the meeting notice you received.

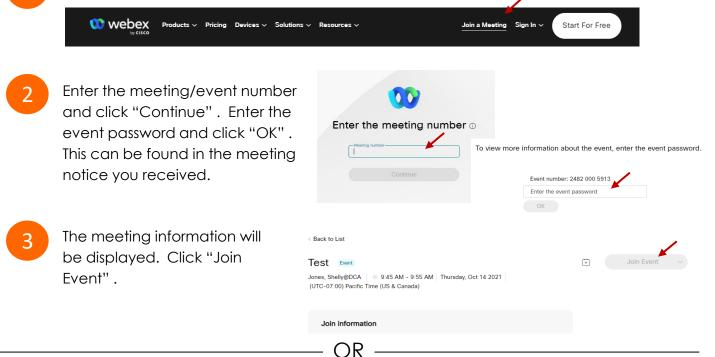
If you have not previously used Webex on your device, your web browser may ask if you want to open Webex. Click "Open Cisco Webex Start" or "Open Webex", whichever option is presented. DO NOT click "Join from your browser", as you will not be able to participate during the meeting.

3 Enter your name and email address. Click "Join as a guest" . Accept any request for permission to use your microphone and/or camera.



If joining from Webex.com

Click on "Join a Meeting" at the top of the Webex window.



OR

Connect via telephone*:

You may also join the meeting by calling in using the phone number, access code, and passcode provided in the meeting notice.

Microphone

Microphone control (mute/unmute button) is located on the command row.





Green microphone = Unmuted: People in the meeting can hear you.

🖉 Unmute 🗸

Red microphone = Muted: No one in the meeting can hear you.

Note: Only panelists can mute/unmute their own microphones. Attendees will remain muted unless the moderator enables their microphone at which time the attendee will be provided the ability to unmute their microphone by clicking on "Unmute Me".

If you cannot hear or be heard

Click on the bottom facing arrow located on the Mute/Unmute button.

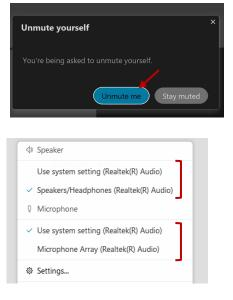
From the pop-up window, select a different:

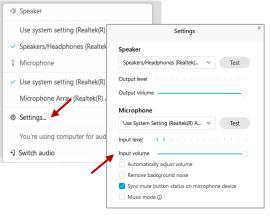
- Microphone option if participants can't hear you.
- Speaker option if you can't hear participants.

If your microphone volume is too low or too high

Locate the command row – click on the bottom facing arrow located on the Mute/Unmute button.

- From the pop-up window: Click on "Settings...":
- Drag the "Input Volume" located under microphone settings to adjust your volume.





Audio Connectivity Issues

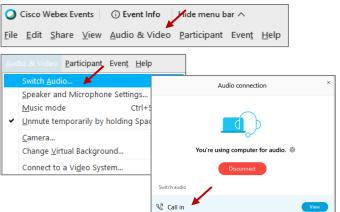
If you are connected by computer or tablet and you have audio issues or no microphone/speakers, you can link your phone through Webex. Your phone will then become your audio source during the meeting.



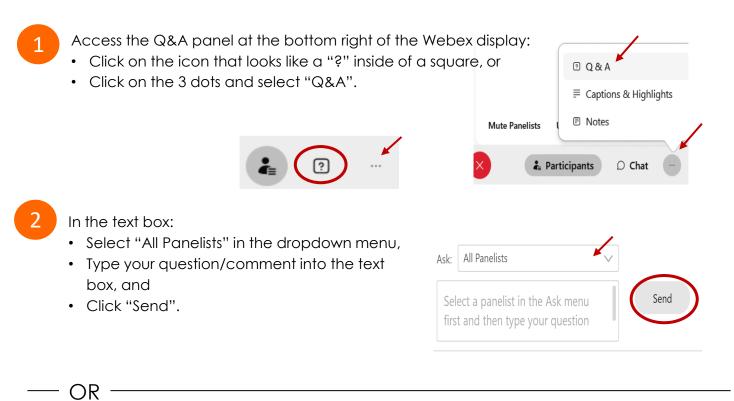
Click on "Audio & Video" from the menu bar.



Select the "Call In" option and following the directions.



The question-and-answer feature (Q&A) is utilized for questions or comments. Upon direction of the meeting facilitator, the moderator will open the Q&A panel for meeting participants to submit questions or comments. NOTE: This feature is not accessible to those joining the meeting via telephone.



If connected via telephone:

- Utilize the raise hand feature by pressing *6 to raise your hand.
- Repeat this process to lower your hand.
- 3

The moderator will call you by name and indicate a request has been sent to unmute your microphone. Upon hearing this prompt:

• Click the **Unmute me** button on the pop-up box that appears.



OR -

If connected via telephone:

• Press *3 to unmute your microphone.

Closed Captioning

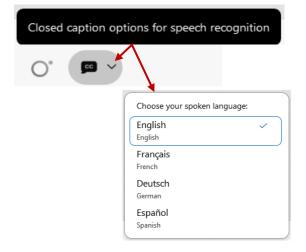
Webex provides real-time closed captioning displayed in a dialog box on your screen. The captioning box can be moved by clicking on the box and dragging it to another location on your screen.

Jones, Shelly@DCA: Public comments today. We will be utilizing the question and answer feature in Webex

The closed captioning can be hidden from view by clicking on the closed captioning icon. You can repeat this action to unhide the dialog box.



You can select the language to be displayed by clicking the drop-down arrow next to the closed captioning icon.



You can view the closed captioning dialog box with a light or dark background or change the font size by clicking the 3 dots on the right side of the dialog box.

Jones Webe	Shelly@DCA: Public comments today. We will be utilizing the question and answer x	eature in	
		Back to default po	
		Font size	>
		View captions and	highlights